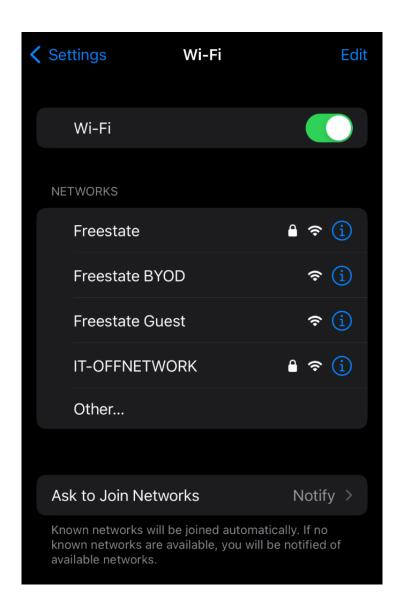
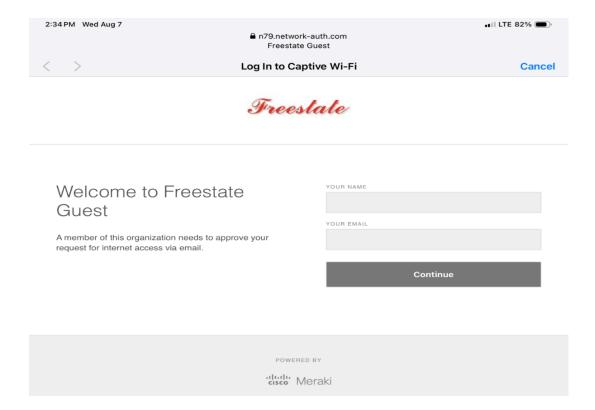
## Joining Wi-Fi through Freestate Guest

**Guest (Non-Employee) Joining the Network for the First Time** 

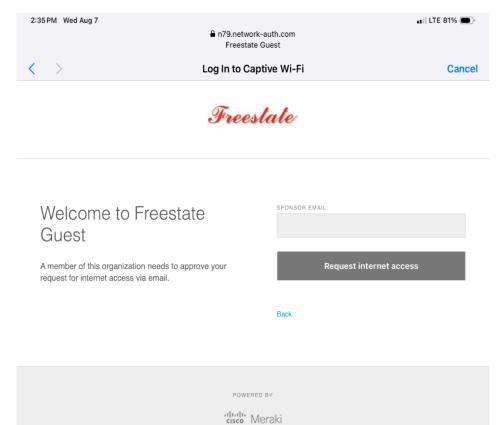
1. Go to your device settings. Select Wi-Fi from the main screen and then select the "Freestate Guest" Wi-Fi network from the available networks list.



2. Enter your name and email when prompted then select "Continue".



3. Whoever you are visiting should provide you their email as they will be your sponsor and therefore the one who's email you will have to use to get your network access approved.



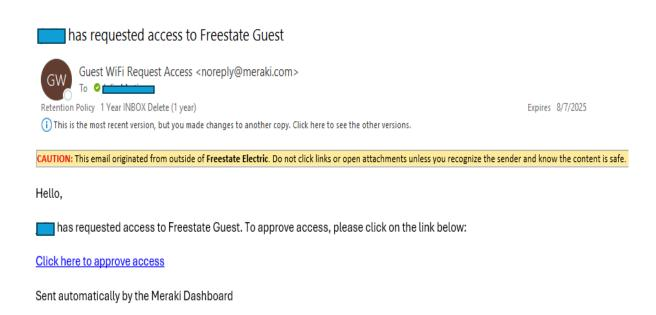
4. Give it a few moments and allow your sponsor some time to accept the request. After they accept you should see a message that looks like this.





Some of the Highest Profile Construction Projects in the DC Metro Area Freestate Electric has been serving the Washington Metropolitan, Northern Virginia and Greater Maryland areas since its inception in 1984. Operating from five locations we proudly employ more than 800 highly skilled union craftsman. The tirology of

- 5. If you are a sponsor, you will receive the following email and will have to click on the link to grant your guest network access.
  - \*\* If you do not recognize the user's information and are not expecting a request, please ignore the request or contact the Freestate Helpdesk \*\*



NOTE: Upon sponsor approval of your guest network access request, guests will have <u>5-day</u> accessible temporary accounts. Reach out to the Freestate Help Desk if any questions or concerns arise.